

Replacement Parts Catalog





This catalog contains information on the replacement part kits available from Werner Co. These kits are made to OEM quality standards and contain complete detailed installation instructions. If required all kits include the needed fasteners.

If a Kit Model # is listed, then there is only one kit available. If **NO** Kit Model # is listed, then several different kits are available based on the ladder "Model" and "Mark" numbers. Please see the next page to see how to determine your ladder "Model" and "Mark" numbers. Replacement part kits are **NOT** available for all ladder models.

HOW CAN I REPAIR MY DAMAGED LADDER OR DOES WERNER CO. OFFER A LADDER REPAIR SERVICE?

Werner Co. does not recommend repairing a damaged ladder and does not offer a repair service through the company.

CAN I PURCHASE A REPLACEMENT SECTION FOR MY EXTENSION LADDER?

For safety reasons, Werner Co. does not offer replacement of the individual sections of an extension ladder.

Werner Co. offers replacement parts such as Extension Ladder Shoes, Lock Assemblies, Flippers, Springs and Pulleys, Stepladder Feet and Attic Ladder Mechanisms for sale for a period of 15 years from date of manufacture of your product. All other available component replacement parts are offered for sale for a period of 5 years from date of manufacture.



Replacement Parts Catalog

Identifying your Ladder Model and "Mark" numbers



<u>For ladders manufactured after 2001:</u> Locate your ID Label to identify your model and mark numbers as show in the illustration. On an attic ladder, if you don't find a label that includes a mark (MK) number and a label or ink stamp indicates that ladder was manufactured by Kentucky Ladder or Werner Ladder use <u>3</u> as your mark number. Please note: this can <u>only</u> be applied to attic ladders.



<u>For ladders manufactured before 2001</u>: Locate the Code Stamp to determine the mark (MK) number. Fiberglass Stepladders – code stamp is on the underside of the bottom step

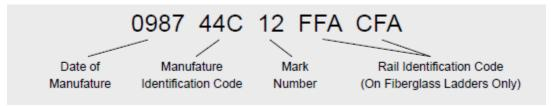
Fiberglass Extension Ladders – code stamp is on the outside of the aluminum rail shield at the foot of the ladder

Aluminum Stepladders – code stamp is located under the bottom step or on the inside of either side rail below the bottom step

Aluminum Extension Ladders – code stamp is located within 4 feet from the bottom on either the base or fly section.

Once you have located the code stamp, determine your mark number, it will be the first two digits following the first letter as shown.

Code Stamp Example:





Fiberglass Stepladders



Spreader Kits

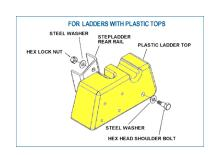
> Replacement Top Kits





Replacement Feet Kits

Rear Pivot Hardware Kits











Replacement Label Kits

> Fiberglass Rail Shield Kits







Aluminum Stepladders



Spreader Kits

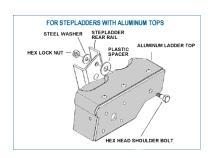
> Replacement Top Kits





Replacement Feet Kits

Rear Pivot Hardware Kits











Replacement Label Kits





Stockr's Ladders



Black Filler Kits

> Replacement Caster & Bracket Kits





Top Bar Kits













Replacement Label Kits

> Replacement Caster Spring Kits

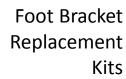




Extension Ladders



Rung Replacement Kits







Rung Wear Sleeve Kits

Safety Shoe Replacement Kits





Pulley Replacement Kits

> Rope Replacement Kits





Extension Ladders



End Cap Replacement Kits

> Rung Lock Replacement Kits





Guide Bracket Replacement Kits

> Lock Flipper Replacement Kits







Replacement Label Kits

> Lock Spring Replacement Kits





MT Series Ladders



Dynamic Hinge Kit Model #36-28

> Inner Lock Replacement Kit Model #36-32





Foot Replacement Kit Model #21-28

> J-Lock Replacement Kit



Soft-Touch Knob Replacement Kit Model #36-31





Aluminum Pump Jacks



Upper Shackle Replacement Kit Model #52-1

> Lower Foot Lever Replacement Kit Model #52-4





Lower Shackle Replacement Kit Model #52-2

Boot Strap Replacement Kit Model #52-5





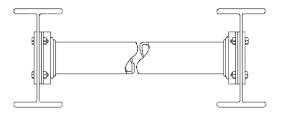
Crank Handle Replacement Kit Model #52-3

> Pole Foot Replacement Kit Model #52-6





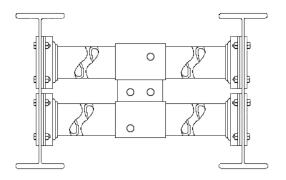
Aluminum Stages



Single Rung Replacement Kits







Double Rung Replacement Kits

